

GaAs High Isolation Switch DC - 3.0 GHz

Features

- Low Power Consumption: < 15 μA @ +2.5V
- High Isolation: 50 dB Typical @ 2 GHz
- Low Insertion Loss: 0.7 dB @ 2 GHz
- Positive 2.5 to 5 V Control
- Low Cost Plastic MSOP-10 Package

Description

M/A-COM's SW-439 is a GaAs MMIC SPDT switch in a low cost MSOP-10 surface mount plastic package. This part is ideal for high isolation, broadband switching requirements. Typical applications include synthesizer switching, transmit/ receive switching, switch matrices and filter banks in systems such as radio and cellular equipment, PCM, GPS, and fiber optic modules.

The SW-439 is fabricated as a monolithic GaAs MMIC using a 0.5 micron PHEMT process. The process features full passivation.

Ordering Information¹

Part Number	Package
SW-439	Bulk Packaging
SW-439TR	1000 piece reel
SW-439SMB	Sample Board

1. Reference Application Note M513 for reel size information.

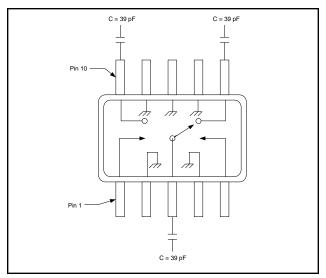
Absolute Maximum Ratings ^{2,3}

Parameter	Absolute Maximum
Input Power	+30 dBm
Operating Voltage	+8.5 Volts
Operating Temperature	-40°C to +85°C
Storage Temperature	-65°C to +150°C

2. Exceeding any one or combination of these limits may cause permanent damage to this device.

 M/A-COM does not recommend sustained operation near these survivability limits.

Functional Schematic⁴



 For improved performance at frequencies below 500 MHz, use larger value capacitors.

Pin Configuration

Pin No.	Function	Pin No.	Function
1	Control 1	6	RF Port 2
2	Ground	7	Ground
3	RF Input	8	Ground
4	Ground	9	Ground
5	Control 2	10	RF Port 1

Truth Table 5,6

Control V1	Control V2	RFC - RF1	RFC - RF2		
0	1	Off	On		
1	0	On	Off		

5. External DC blocking capacitors are required on all RF ports. 6. "0" = 0 + 0.2 V/dc "4" = +2.5 t/dc

6. "0" = 0 + 0.2 Vdc, "1" = +2.5 to +5 Vdc

ADVANCED: Data Sheets contain information regarding a product M/A-COM Technology Solutions is considering for development. Performance is based on target specifications, simulated results, and/or prototype measurements. Commitment to develop is not guaranteed. **PRELIMINARY:** Data Sheets contain information regarding a product M/A-COM Technology Solutions has under development. Performance is based on engineering tests. Specifications are typical. Mechanical outline has been fixed. Engineering samples and/or test data may be available. Commitment to produce in volume is not guaranteed.

- North America Tel: 800.366.2266 / Fax: 978.366.2266
- Europe Tel: 44.1908.574.200 / Fax: 44.1908.574.300
- Asia/Pacific Tel: 81.44.844.8296 / Fax: 81.44.844.8298
 Visit www.macomtech.com for additional data sheets and product information.

M/A-COM Technology Solutions Inc. and its affiliates reserve the right to make changes to the product(s) or information contained herein without notice.

Rev. V3

¹



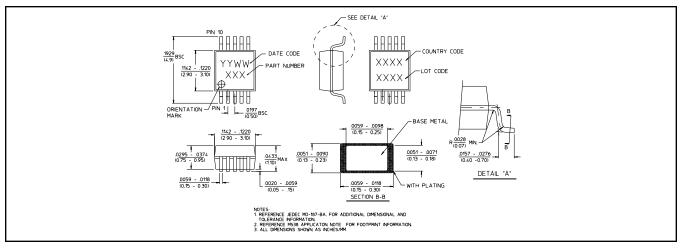
GaAs High Isolation Switch DC - 3.0 GHz

Rev. V3

Electrical Specifications: $T_A = 25^{\circ}C$, $V_C = 0 / 3 V$, $Z_0 = 50\Omega$

Parameter	Test Conditions	Units	Min	Тур	Max
Insertion Loss	DC - 1.0 GHz 1.0 - 2.0 GHz 2.0 - 3.0 GHz	dB dB dB		0.55 0.65 0.80	0.65 0.75 0.90
Isolation	DC - 2.0 GHz 2.0 - 3.0 GHz	dB dB	45 31	47 33	_
VSWR	0.25 - 3.0 GHz	Ratio	_	1.2:1	1.3:1
P1dB	500 MHz - 2.0 GHz, V_{C} = 2.5 V	dBm		20	_
P1dB	500 MHz - 2.0 GHz, V _C = 5 V	dBm	_	28	_
IP2	2 Tone, 900 MHz, 5 MHz Spacing, V_{C} = 3 V	dBm	_	85	—
IP3	2 Tone, 900 MHz, 5 MHz Spacing, V_{C} = 3 V	dBm		50	_
Ton, Toff	50% Control to 90% RF, 50% Control to 10% RF	nS		20	_
Trise, Tfall	10% to 90% RF, 90% to 10% RF	nS	_	10	_
Transients	In-band	mV	_	15	_
Control Current	V _C = 2.5 V	μA	—	5	15

MSOP-10



Handling Procedures

Please observe the following precautions to avoid damage:

Static Sensitivity

Gallium Arsenide Integrated Circuits are sensitive to electrostatic discharge (ESD) and can be damaged by static electricity. Proper ESD control techniques should be used when handling these devices.

ADVANCED: Data Sheets contain information regarding a product M/A-COM Technology Solutions is considering for development. Performance is based on target specifications, simulated results, and/or prototype measurements. Commitment to develop is not guaranteed. **PRELIMINARY:** Data Sheets contain information regarding a product M/A-COM Technology Solutions has under development. Performance is based on engineering tests. Specifications are typical. Mechanical outline has been fixed. Engineering samples and/or test data may be available. Commitment to produce in volume is not guaranteed.

M/A-COM Technology Solutions Inc. and its affiliates reserve the right to make changes to the product(s) or information contained herein without notice.

²

[•] North America Tel: 800.366.2266 / Fax: 978.366.2266

[•] Europe Tel: 44.1908.574.200 / Fax: 44.1908.574.300

Asia/Pacific Tel: 81.44.844.8296 / Fax: 81.44.844.8298
 Visit www.macomtech.com for additional data sheets and product information.

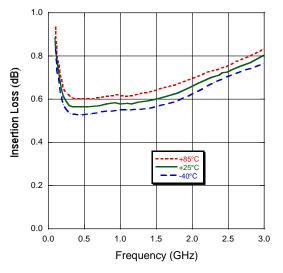
GaAs High Isolation Switch DC - 3.0 GHz

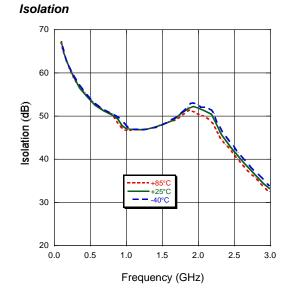


Rev. V3

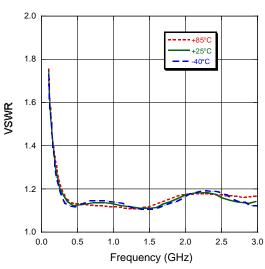
Typical Performance Curves

Insertion Loss





VSWR



3

ADVANCED: Data Sheets contain information regarding a product M/A-COM Technology Solutions is considering for development. Performance is based on target specifications, simulated results, and/or prototype measurements. Commitment to develop is not guaranteed. **PRELIMINARY:** Data Sheets contain information regarding a product M/A-COM Technology Solutions has under development. Performance is based on engineering tests. Specifications are typical. Mechanical outline has been fixed. Engineering samples and/or test data may be available. Commitment to produce in volume is not guaranteed.

٠	North A	me	ric	a	Τe	el:	800	.36	66.	2266 /	/ Fa	x:	97	78	.36	6.2	266	

- Europe Tel: 44.1908.574.200 / Fax: 44.1908.574.300 • Asia/Pacific Tel: 81.44.844.8296 / Fax: 81.44.844.8298
- Asia/Pacific Tel: 81.44.844.8296 / Fax: 81.44.844.8298
 Visit www.macomtech.com for additional data sheets and product information.

M/A-COM Technology Solutions Inc. and its affiliates reserve the right to make changes to the product(s) or information contained herein without notice.